

# **Product Catalog**

3291 U.S. HWY. 19 SOUTH, PERRY, FL. 34348 | WWW.EZRIDERONLINE.COM | 800.277.0869

### **About American Aluminum**

Thank you for your interest in American Aluminum Accessories, Inc. We manufacture a wide variety of products from high-quality toolboxes to an extensive line of products designed to meet the everchanging needs of the Law Enforcement Community.



In 1989, we began as a manufacturer of our superior quality CamLocker toolboxes. In 1992, due to the demand for safe, secure transport for a nearby Law Enforcement Department's canine, we introduced the very first in-vehicle **E/Z RIDER K-9 Container**.

We have continuously grown and expanded our products, catering to the needs and wants of our valued customers and high-profile clientele. Over the years as your needs have changed, we have evolved and expanded our products to include **Inmate Transport Systems, Vault Systems, K-9 Training Aids, Contraband Containment** and **Animal Control Systems**, to name a few.

We strive daily to manufacture the finest products available and we always welcome the input you provide to continue on our improvements. We would like to thank each and every one of our valued customers. It is with our deepest appreciation we thank you, the Law Enforcement Community for your dedication and service.

We look forward to serving you. Sincerely, Thomas A. Swain CEO of American Aluminum Accessories, Inc.

### "Protecting those who Protect Us"

We believe in service and satisfied customers. A technical department backs up every product we build.

When you receive one of our products, should a problem arise, please do not hesitate to contact us at: 1-800-277-0869 (Technician schedule M-F 8AM-3:30 p.m. We will direct your call to the appropriate technician to assist you with your need.)

For Custom Manufacturing Inquiries please contact our Sales Manager, Alan Dodimead. He can be reached at aland@aaa-mail.com or by phone at 800-277-0869 Ext. 1201.



### Our Staff at American Aluminum Accessories Inc.

We take our products and service very seriously. We are committed to serving you, our customer. Please let us know how our Customer Care Team can help you.

### **Customer Care Center:**

Toll Free#: 800.277.0869 Local#: 850.584.3969 Fax#: 850.584.8485

Monday to Friday 8:00am to 4:30pm (EST)

### Customer Service, Purchasing or Quote Assistance On All Law Enforcement Products:

### **Alan Dodimead**

Sales Manager – Law Enforcement Email: <u>aland@aaa-mail.com</u> Phone: 800.277.0869 ext. 1201

### **Morgan Smith**

Sales Manager – Tool Box Division Email: <u>morgans@aaa-mail.com</u> Phone: 800.277.0869 ext.: 2205

### **Marie Helton**

Sales Team Member Email: <u>marieh@aaa-mail.com</u> Phone: 800.277.0869 ext.: 1208

### **Daniel Merry**

Sales Team Member Email: <u>danielm@aaa-mail.com</u> Phone: 800.277.0869 ext.: 1209

### **Nick Allbritton**

Sales Team Member Email: <u>nicka@aaa-mail.com</u> Phone: 800.277.0869 ext.: 1207

## **Our Family of Products**


















The Original E/Z Rider K9 Platorm unit is fully contoured for vehicle specifc, perfect fit. Front Panel made of mill finish aluminum, fully welded with double-walled front panels and Polycarbonate head rest protectors and round vertical bars. Front sliding emergency escape door on sliding track with spring loaded locking system. The K9 Insert made of .125 mill fnish aluminum, fully welded with vertical front bars for maximized visibility and strength. Seamless Base Pan fully welded and specifc fit contouring to allow K9 leg safe ease upon entry and exit. Base extends door sill to door sill utlizing all available space and allowing for easy rinsing and cleaning without damage to vehicle. Canopy with punch design (SUV's only) allows for maximum airfow from vehicles with existing factory rear A/C and heat. All platorm units include perfectly contoured Steel Window Guards and Aluminum Door Panels. Window Guards are powder coated black and hinged on bottom to allow for easy cleaning and maintenance. Door Panels are contoured, smooth, fast design for ease of install. Complete Hardware kit with installation instructions included.




Interceptor Sedan

- Powder coat was tested for a 1000 hour Salt Fog Chamber. Test per ASTM B117 was completed on 5/12/2012 and our powder coating process was rated Excellent.
- Our E/Z- Rider Platform System (performed on a F150 truck & Interceptor SUV) tested for roof mounted airbag deployment compatibility and our system was rated Excellent.

Test performed by Karco Engineering.

Sedan models weight 280lbs. SUV models weight 320lbs





### E/Z Rider Platform Systems - Models Available

Vehicle	Item Code	Measurements	Years available
Charger	EZPF_CHARGER	58" W x 27" D x 34"H	2005-2015
Chevy 4D Truck	EZPF_CHCCAB	62" W x 29" D x 40"H	2004-2015
FCV	EZPF_FCV	58" W x 28" D x 34"H	1992-1997*/1998-2012
	EZPF_FCV W FIRE	Please advise if FCV has Fire Suppression System. Height of the Insert will be (-3").	
Dodge 4D Truck *Crew Cab*	EZPF_DOCCAB	64" W x 33" D x 40"H	2004-2015
Dodge 4D Truck *Quad Cab*	EZPF_DOQCAB	65" W x 28" D x 40"H	2004-2015
Durango	EZPF_DURANGO	57" W x 29" D x 40"H	2004-2015
Escape	EZPF_ESCAPE	52" W x 27" D x 35"H	2008-2015
Expedition	EZPF_EXPD	63" W x 29" D x 41"H	1998-2015
	EZPF_EXPDEXT	63" W x48" D x 41"H must purchase E/Z-Divider.	1998 - 2015
Expedition EL Model	EZPF_EXPD_EL	63" W x 33" D x 41"H	2006-2012
Explorer	EZPF_EXPLORER	51" W x 27" D x 35"H	1995-2010
Interceptor SUV	EZPF_INTERC.SUV	52"W x 26"D x 40"H	2011-2015
	EZPF_INTERC.SUVEXT	52"W x 40"D x 37"H	2011-2015
Interceptor Sedan	EZPF_INTERC.SEDAN	55"W x 28.5"D x 33"H	2012-2015
Ford F-150 *Crew Cab*	EZPF_F150	62" W x 27" D x 34"H	2002-2015
Ford F-250 *Crew Cab*	EZPF_F250/350	63" W x 28" D x 34"H	2002-2015
Ford F-350 *Crew Cab*	EZPF_F250/350	63" W x 28" D x 34"H	2004-2015
Impala	EZPF_IMPALA	57" W x 26" D x 37"H	2000-2015
Grand Cherokee	EZPF_JEGRANDCHEROKEE	54.5"W x 27"D x 37"H	1997-2013
Jeep Cherokee	EZPF_JECHEROKEE	52" W x 41" D x 37"H	2003-2015
Jeep Liberty	EZPF_JELIBERTY	52"W x 27"D x 37"H	1998-2008/2014
Suburban	EZPF_SUBURBAN	62" W x 36" D x 37"H 63.5"W x 40"D x 37"H	1997-2014 2015
	EZPF_SUBURBEXTENDED	62"W x 48"D x 37"H 63.5"w x 56"D x 34"H must purchase E/Z-Divider.	1997-2014 2015
Tahoe	EZPF_TAH28	61"W x 28" D x 40"H	1997-2014
	EZPF_TAHEXTENDED_00-14	61"W x 46" D x 40"H must purchase E/Z-Divider.	1997-2014
Tahoe	EZPF_TAH_15	63.5"W x 32"D x 42"H	2015
	EZPF_TAH_15_EXT	63.5"W x 44"D x 42"H must purchase E/Z-Divider.	2015

### \*Vehicle not listed, please call 800-277-0869, 8:00 am – 4:30 pm EST





HANDLERS CHOICE

## **K9/Prisoner Insert**



DRIVER SIDE K9 Deployment is standard PASSENGER SIDE K9 Deployment is available only in certain models





### E/Z-Rider 1/3 Prisoner 2/3 K-9 -MODELS AVAILABLE\* K-9 Exits DRIVER SIDE



\*Vehicle not listed, please call 800-277-0869, 8:00 am - 4:00 pm EST

Vehicle	Item Code	"K-9 side" Measurements	Years available
Caprice	EZIK-CAPRI	36"W x 28"D x 34"H	2011-2015
FCV	EZIK-FCV	36"W x 28"D x 34"H	1998-2012
		*Comes with aluminum	
		prisoner seat and lap seat belt	
Charger	EZIK-CHAR	36"W x 27"D x 33"H	2005-2010
Dodge Quad Cab	EZIK-DOQCAB	33"W x 42"D x 40"H	2004-2012
Dodge Crew Cab	EZIK-DOCCAB	33"W x 41.5"D x 40"H	2004-2015
Durango	EZIK-DURANGO	34"W x 29"D x "H	2004-2014
Expedition	EZIK-EXPD	37"W x 28"D x "H	2000-2015
Explorer	EZIK-EXPL	32"W x 48"D x 33"H	*2002-2005 and 2010 CAN-
		*We do not sell 2006-2009	NOT have rear overhead air and MUST NOT have seat in
			the cargo area.
Silverado	EZIK_CHCCAB	37"W x 30"D x 40"H	2004-2015
Interceptor SUV	EZIK_I.SUV	33"W x 27"D x 40" H	2012-2015
F-150	EZIK-F150	38"W x 28"D x 38"H	2004-2015
*Crew Cab*		*Comes with aluminum	
		prisoner seat and lap seat belt	
F-250	EZIK-F-250/350	41"W x 28"D x 34"H	2002-2015
*Crew Cab*		*Comes with aluminum	
		prisoner seat and lap seat belt	
F-350	EZIK-F-250/350	41"W x 28"D x 34"H	2004-2015
*Crew Cab*		*Comes with aluminum	
		prisoner seat and lap seat belt	
Suburban	EZIK_SUBURB	38"W x 36"D x 42"H	2002-2015
Tahoe	EZIK_TAH_04-14	49"W x 36"D x 35.5"H	2004-2014
Tahoe 2015	EZIK_TAH_2015	36"W x 48"D x 40"H	2015

### E/Z-Rider 1/3 Prisoner 2/3 K-9 \* K-9 Exits PASSENGER SIDE\*

\*\*Only available in these vehicles\*

- •
- .
- •
- Tahoe Interceptor F-150 Expedition






*E/Z-Divider*, for Platform Systems only, vehicle specific, removable, lockable






*E/Z- Rubber mat, ½*" thick, custom fit rubber mat.





*E/Z-Water dish*, Spill proof, bracket mounted. Capacity 1 Gallon.



## **R.E.S.C.U.E.** System



### ELECTRONIC REMOTE DOOR OPENING SYSTEM

Allows the Officer to unlock and open the vehicle door and release the K-9 by remote transmitter.

Our **R.E.S.C.U.E. System**: Includes 2 **(ONE RECESSED BUTTON)** transmitters. Both are the same size. One has a pouch that can be worn on a utility belt. One has a ring to be placed on key chain.

### CoolGuard System IN-VEHICLE TEMPERATURE MONITOR & ALERT SYSTEM



This electronic monitor and alert system is designed to <u>Keep Your Dog Alive</u> The secret: A high volume window-mounted fan that is activated when temperature in vehicle is dangerously high.

- 1- AUTOMATIC FAN OUTPUT.
- 2- TWO (2) TEMPERATURE SELECTIONS 87 OR 92 DEGREES.
- 3- AUTOMATIC DUAL WINDOW DROP.
- 4- INCLUDES HIGH SPEED FAN.
- 5- COMPLETE 1-YEAR WARRANTY.





The lethal temperature for an average size Law Enforcement K-9 is 103 to 107 degrees for approximately five (5) minutes.

*Cool Guard* will activate and rapidly cool the K-9 Partner when dangerous (inside-vehicle) temperatures are detected... which helps protect his life.

Even if the K-9 Officer is delayed in returning to the vehicle, your K-9 Partner and your department's Investments are protected.

The high speed fan moves 500 to 550cfm of air. The temperature drops 10 to 15 degrees almost immediately when the fan is activated. Complete system, plus fan will operate approx. 8 1/2 hours on standard police battery. Also features manual on/off over-ride switch, which allows for general use of fan when needed, aside from the CoolGuard system. Includes unique horn alarm pattern, status light indicator, self-diagnosing alert if system fails.



**CoolGuard Pager** (Sold separately)

# SYSTEMS CAMLO©KER







Interceptor SUV "UP" Vault



Three Drawer Vault Systems



**Custom Command Center** 

### CamLocker Vault Systems Features:

- Constructed of .080" Thick Aluminum
- 400lb Weight Tested Drawer Slides
- Carpet Lined Drawers

### Additional Features:

- Mate Black Powder Coating
- Top Basket
- Weapons Foam
- Thicker .125 Aluminum Construction for Heavy Duty Use
- White Boards
- Map Drawers
- Simplex Locks For Drawers
- Slide Out Work Tables



Single Drawer Vault w/Basket

Call 800-277-0869 for all Custom Vault requests. We will provide you with a Custom Drawing of your vault design to ensure your needs are met.

### Item Code Sedan Vaults

VT:Caprice VT:Charger VT: Interceptor Sedan VT:FCV

### SUV Vaults

VT:"UP" (Interceptor SUV)

VT:"UP" 40 6/6 (Interceptor SUV) VT:Equinox VT:Escape VT:Explorer/Durango VT:Interceptor 38

VT: Interceptor/Durango 12/12

VT: Interceptor/Durango 12/6 VT: Interceptor/Durango\_28.5 VT: Interceptor/Durango\_36/12 VT: Interceptor/Durango\_36/6 VT:Jeep Liberty/Equinox VT:Suburban VT:Tah/Expd

VT:Tah/Expd 12/12

VT:Tah/Expd 12/6 VT:Tah/Expd 36

### (use these if vehicle has a 1/3-2/3 K9 Insert)

VT:interceptor/Duran 1/3 2/3 12/12

VT:Interceptor/Durang 1/3 2/3 12/6 VT:Interceptor/Durango1/3 2/3 VT:Tah 1/3 2/3

VT:Tah 1/3 2/3 12/12

VT:Tah/Expd Pensacola Style

Dimensions



38"W x 16"D x 12"H w/Bracket 36"W x 15"D x 8"H w/Bracket 38"W x 18"D x 10"H w/bracket 44"W x 13"D x 6"H w/Bracket

45"W x 24"D x 8"H w/Bracket \*Two Drawers stacked\* Dimensions40"W x 24"D x 6"H ea. w/Bracket 36"W x 23"D x 12"H 40"W x 23"D x 12"H 43"W x 28.5"D x 12"H 38"W x 32"D x 12"H \* Two Drawers stacked\* Dimensions: 40"W x 28.5"D x 12"H EA.

\* Two Drawers stacked\*
Dimensions: 40"W x 28.5"D with a 12"H on bottom and 6"H on top 40"W x 28.5"D x 12"H
40"W x 36"D x 12"H
40"W x 36"D x 6"H
36"W x 23"D x 12"H
48"W x 36"D x 12"H
48"W x 28.5"D x 12"H
48"W x 28.5"D x 12"H
\* Two Drawers Stacked on top of each other \*

Two Drawer Stacked on top of each other \*
Dimensions: 48"W x 28.5"D x 12"H on bottom and 6"H on top 48"W x 36"D x 12"H

\*Two Drawers stacked\*
Dimensions: 40"W x 23"D x 12"H EACH
\*Two Drawers stacked on top of each other\*
Dimensions: 40"W x 23"D x 12"H bottom drawer and a 6"H on top 40"W x 23"D x 12"H
48"W x 23"D x 12"H
48"W x 23"D x 12"H
\*Two Drawers Stacked\*
Dimensions: 48"W x 23"D x 12"H EA.

\* Three drawer SUV Vault \*Dimensions: Two Drawers Stacked on top of each other 30"W x 23"D x 12"H Each with a 18"W x 34"D x 12"H on the side..

# T R A N S P O R T AMERICAN ALUMINUM







Screen & Door Panel Packages:

14 gauge Steel Window Guards. 11 gauge Aluminum Adjusting Front

14 gauge Steel Door Trim Panels. 1/4" Lexan in Partition Window.

1 1/4" x 1 1/4" punched radius squares in

Standard Length/12 passenger Extended Length/15 passenger

Partition.

window guards.

## **Security Screens**



\*Images are of a 2015 Low Roof Transit Wagon











1, 2, 3 & 4 Compartments

### Inmate Transport Insert Specifications

#### Features:

- □ Aluminum interior encasement
- Secured driver cabInterior Lighting
- Easy clean interior unit
- Individual locking compartment doors
- No rust aluminum interior unit
- Aluminum encased rear door guards
- 6000 lb. slam latch lock with Camlocker T-handles, all locks keyed the same
- Prisoner loading rear and side steel door step
- Rear/Side step powder coated black
- Diamond plate aluminum floor
- Light weight unit to maximize use and stay under MFG Gross Vehicle Weight Rating.
- □ Front emergency exit drop down windows for every compartment
- Perforated center sections for viewing of prisoners with clear polycarbonate over the perforated sections for protection
- Welded edges for easy cleaning
- □ Welded and riveted connections to provide a quiet ride
- Unit can be transferred into like vehicle models
- AC hoses and hook ups included
- Rear factory Air Conditioning access panel
- □ Non-Skid Prisoner Seating
- Lap Style Seat Belts
- Light Grey Powder Coating on Insert



**Single Compartment** 

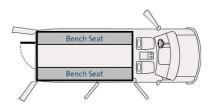




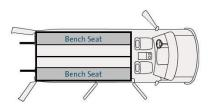
Front Compartment of 2 or 3 compartment units

**Rear Compartments of a 3 compartment unit** 





### One (1) Compartment Unit: Model IT-1C (Standard Length) Model IT-1CX (Extended Length) One Rear Inmate Door Only.

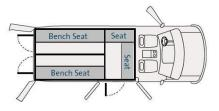


Two (2) Compartment Unit: Model IT-2C-F/B (Standard Length) Model IT-2CX-F/B (Extended Length) Two Rear Inmate Doors Only.

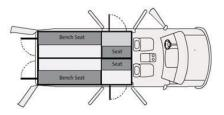


- Video Record/Monitor System, B/W or Color Cameras
- Audio Listening & Recording
- Back Up Sensors
- Loading Lights
- Auxiliary A/C and Heat Unit

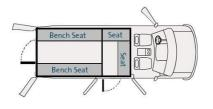
Torso Restraints, Padded Seats & Bar Style Restraints also Available



Three (3) Compartment Unit: Model IT-3C (Standard Length) Model IT-3CX (Extended Length) Two Rear & One Side Inmate Doors.



Four (4) Compartment Unit: Model IT-4C (Standard Length) Model IT-4CX (Extended Length) Two Rear & Two Side Inmate Doors



Two (2) Compartment Unit: Model IT-2C-L/R (Standard Length) Model IT-2CX-L/R (Extended Length) One Rear & One Side Inmate Doors.



# AMERICAN ALUMINUM







### Slide-In Truck Bed Animal Control Units



4 & 6 Compartment

**Units Available** 



### Includes:

Protected fans, protected LED interior lighting, drain in each animal compartment, heavy duty nontoxic rubber liners, powder coated white, top rail, all lockable compartments, all locks keyed the same, catch pole hole in each door, all aluminum insulated top, aluminum continuous piano hinge on all doors.





## **Kennels & Training Aides**









Down size UUV	38"W x 33"D x 29"H	Explorer/Interceptor/Durango/ Tahoe	
Full size UUV	46"W x 36"D x 31"H	Expedition/Suburban	
Two Compart- ment UUV	46"W x 36"D x 31"H	With Divider/Two Doors	

- E/Z-UUV, Installs in the cargo area of the vehicle, has a hinged front door with folding T-handle lock and rear emergency escape hatch. Has a removable base for easy cleaning. Weights 150lbs. Made out of 0.100 mill finish aluminum.
  - Rubber mat included





Full size UUV Combo	46"W x 34"D x 31"H	Dog Compartment is 30"W Drawers are 8"D
Dodge Durango Combo	36"W x 33"D x 29"H	
Ford Explorer Combo	36"W x 30"D x 27"H	
E/Z-UUV Collapsible Combo	Collapsible Crate used	instead of UUV

E/Z-UUV Combo, installs in the cargo area of the vehicle, has a hinged front door with folding T-handle lock, rear emergency escape door and two 8"D drawers with top storage area. Made out of 0.063 tread plate aluminum. 220 lbs. Slide out pan for easy cleaning. (\*not on collapsible combo)

Rubber mat included



Our E/Z Rider Portable K-9 Kennel provides secure and comfortable K-9 containment in just about any situaton at home or work. It is the permanent, cost-effective answer to an of-duty K-9. With an estimated 20-year life expectancy. It's an excellent addition to any K-9 program.




	Kennel Run	Dog House
E/Z-Kennel II. 600 lbs.	96"L x 41 ½"W x 48"H	41 ½" L x 33 ¾"W x 48"H
E/Z-Kennel RUN only	96"L x 41 ½"W x 48"H	
E/Z Kennel HOUSE only		41 ½" L x 33 ¾"W x 48"H

### **FEATURES & SPECIFICATIONS**

- Totally secure and fully insulated.
- Removable top & floor for easier cleaning.
- Key Lockable door.
- Ambient temperature inside
- Kennel is 89 in direct sunlight.
- Portable
- Municipal or independent septic system Compatible.
- Materials used prevent virus/ bacteria retention.



All aluminum construction except floor and insulation. Fully welded panels, assembled with stainless steel bolts. Floor is 1/2" thick and made of non- porous PVC, sloped to facilitate wash-out into trap/ drain at rear of kennel. The floor is fully supported.





# Collapsible Crate & Standard Crate

	Measurements
Large	25"W x 36"L x 27"H
XL	27"W x 42"L x 30"H
XXL	32"W x 48"L x 35"H
E/Z-Crate *non collapsible	25"W x 36"L x 27"H

Non-Collapsible E/Z Crate



XL Collapsible Crate





# **K9 Training Aides**



3 & 4 Compartment Narc Safes











### Hide 'n Seek K-9 Scent Recognition Training System



- 1. Includes remote controlled Reward Box
- 2. Used for training Passive or Active Alert signals
- 3. Gives K-9 trainer the power of reward control
- 4. Utilizes the basic play drive/reward training technique
- 5. Reduces initial training time up to 40%
- 6. Ideal for weekly "refreshment" training sessions
- 7. For use with narcotics, explosives, or any controlled substance.
- 8. Trains K-9 to work faster and will make a more effective, capable K-9 partner.
- 9. Available with remote controlled reward box, plus 4 "dummy"

boxes & 2 hand-held remote controls.



# **Hot Boxes**







### U.S.P.C.A. Obstacle Course Group I


### Included:

white wall jump, green wall jump, brick wall jump, picket fence jump, chain link fence jump, window jump and set of 4 broad jumps (hurdles)















U.S.P.C.A. Obstacle Course Group II











## Military Style Obstacle course













## THE ULTIMATE IN QUALITY AMERICAN MADE CRAFTSMANSHIP





### **ALUMINUM TOOL BOXES:**

Heavy duty .056" aluminum construction.

Improved design and styling that compliments any truck.

Hefty chrome plated carbon steel T-handles are key-lockable and offers secure and convenient opening from either side–every time.

Easier to view and retrieve wanted items, and is completely carpeted–with the floor carpet removable for easy cleaning.

Full length lid insert with center braces out-performs all other Truck Tool Box Lids with over 300 pounds of support strength.

Improved compressed gas lid lift cylinders carry a 2-year warranty.

\*Available in Standard, King, Deep and Wide or Extra Deep and Wide

# CAMLOSKER

### THE KEY TO SECURITY

3291 U.S. HWY. 19 SOUTH, PERRY, FL. 34348 | WWW.EZRIDERONLINE.COM | 800.277.0869 🖾 🖸 f 🎔

### American Aluminum Accessories, Inc. 3291 U.S. Hwy 19 South, Perry Fl 32348 Ph: 1-800-277-0869 Fax:850-584-8485

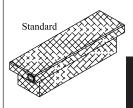
Standard





Make	Models\Cab Styles	Years	Toolboxes
Chevy	All Fullsize	99-current	CamS-71LP
Ford	All Fullsize(Excluding 97-03 Crew Cabs) 04-current		CamS-71
Dodge	All Fullsize	02-current	
Nissan	All Titan's	03-current	
Toyota	Tundra	07-current	
Chevy	All Fullsize	99-current	CamKS-71
Ford	All Fullsize(Excluding 97-03 Crew Cabs)	04-current	
Dodge	All Fullsize	02-current	
Nissan	Titan (Excluding Crew Cabs)	03-current	
Toyota	Tundra	07-current	
Chevy	Fullsize Regular & Quad Cabs	99-current	CamKS-71LP
Ford	Fullsize Regular & Quad Cabs	97-current	
Dodge	All Fullsize	02-08	
Dodge	Fullsize Regular Cabs	02-current	
Nissan	Titan Regular & Quad Cabs	03-current	
	Tundra Regular Cab	07-current	
Chevy	Fullsize Crew Cabs	07-current	CamKS-71LP UN
Ford	Fullsize Crew Cabs	04-current	(Universal Notch)
Dodge	Fullsize Quad & Crew Cabs	09-current	
Nissan	Titan Crew Cabs	03-current	
Toyota	Tundra Quad & Crew Cabs	07-current	
Toyota	T-100\Tundra All Cab Sizes	99-07	CamS-67
Ford	Crew Cabs	97-03	CamS-67 LP
Ford	Crew Cabs	97-03	CamKS-67 LP CamKS-67
Toyota	T-100\Tundra Quad & Crew Cabs	99-07	CamKS-67 LPN CamKS-67 N
Toyota	Tacoma	05-current	CamS-65 Y FN CamKS-65 Y FN CamS-65LP Y FN CamKS-65LPYFN
Nissan	Frontier	04-current	CamS-63 FN
Dodge	Dakota Crew Cabs	97-11	CamKS-63 FN
			CamS-63LP FN CamKS-63LP FN
Dodge	Dakota Regular & Quad Cabs	97-11	CamS-63
			CamKS-63 CamS-63 LP CamKS-63 LP
	Page 1 of 2		CamKS-63 LP


### American Aluminum Accessories, Inc. 3291 U.S. Hwy 19 South, Perry Fl 32348 Ph: 1-800-277-0869 Fax:850-584-8485



Low Pro



Make	Models\Cab	Styles	Ye	ars	Toolboxes
Ford	Flairside		97-current		CamS-65 Y CamKS-65 Y CamS-65 LP Y CamKS-65 LP Y
Ford	Flairside		92-9'	7	CamS-54
Chevy	Sportside		99-99	)	CamKS-54 CamS-54 LP CamKS-54 LP
Chevy	Sportside		00-cu	irrent	CamS-60 Y
Chevy	S-10, S-15, Sonoma		All y		CamKS-60 Y
Ford	Ranger		All y	ears CamS-60 LP Y CamKS-60 LP Y	
Chevy	Colorado Regular Cab		04-current		Cam S-63 Cam S-63 LP CamKS-63 FN CamKS-63 LP FN
Chevy	Colorado Quad & Crev	w Cabs	04-cu	irrent	CamS-63 FN CamKS-63 FN CamS-63 LP FN CamKS-63 LP FN
	Cam Low Pro	Cam Star	dard		r Available Styles
				same s only 1	yóu!!!
	Cam King Low Pro	Cam King S	tandard	24" wi King S Plenty of ro who work	& Wide Toolboxes- ide Same depth as Size, Low pro or Std om for those with big tools!! ures!!
			<u>+</u> -11.5 <i>"</i> +−  + −−18 <i>"</i> −−	Carpe Secur Rattle	et, Powder Coat, e Cam locks, e Resistant Lids odes RLSL= Rails MB= Matte Black GB=Gloss Black LP= Low Profile (6" bed rail- select models only)
All Camlockers are Fully Carpeted on the inside and come in Matte Black or Gloss Black Powder Coat and Chrome Diamond Plate Aluminum finishes					



Customer Care Center: Toll Free#: 800.277.0869 Local#: 850.584.3969 Fax#: 850.584.8485 Monday to Friday 8:00am to 4:30pm (EST)

Customer Service, Purchasing or Quote Assistance On All Law Enforcement Products: Alan Dodimead Sales Manager – Law Enforcement Email: aland@aaa-mail.com Phone: 800.277.0869 ext. 1201

Morgan Smith Sales Manager – Tool Box Division Email: morgans@aaa-mail.com Phone: 800.277.0869 ext.: 2205

Marie Helton Sales Team Member Email: marieh@aaa-mail.com Phone: 800.277.0869 ext.: 1208

Daniel Merry Sales Team Member Email: danielm@aaa-mail.com Phone: 800.277.0869 ext.: 1209

Nick Allbritton Sales Team Member Email: nicka@aaa-mail.com Phone: 800.277.0869 ext.: 12072